# United Kingdom

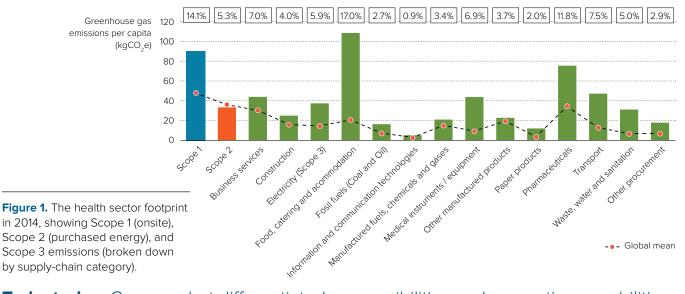
HEALTH SECTOR EMISSIONS FACT SHEET

### **Global Road Map for Health Care Decarbonization**

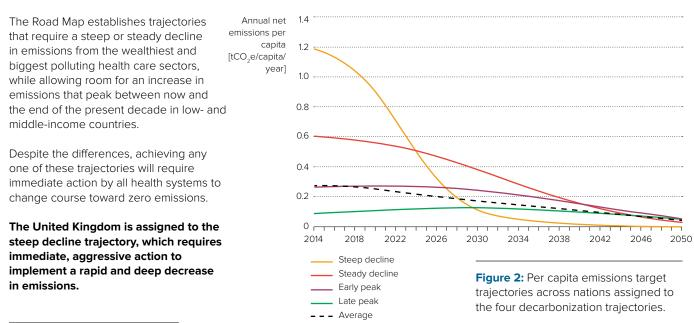
#### Key facts for 2014 for the United Kingdom (NHS and private sector)

Health care spending as % of GDP:			Health care emissions as % of national total:	5.4%
Proportion of emissions from domestic economy:		conomy: <b>44%</b>	Health care per capita emissions (tCO <sub>2</sub> e) <sup>1</sup> :	0.66
Health care gross emissions (MMt $CO_2e)^1$ : 42.		42.5	Rank among 68 nations in study, per capita	
England: <b>35.7</b>	NHS in Engla	and: <b>27.3<sup>2</sup>-28.6</b> <sup>1</sup>	emissions:	16
Scotland: 3.4	Wales: 2.1 North	ern Ireland: <b>1.3</b>	Rank among 68 nations in study, gross emissions	s: <b>7</b>

## **Topography:** The United Kingdom's health care climate footprint<sup>3</sup>



Trajectories: Common but differentiated responsibilities and respective capabilities

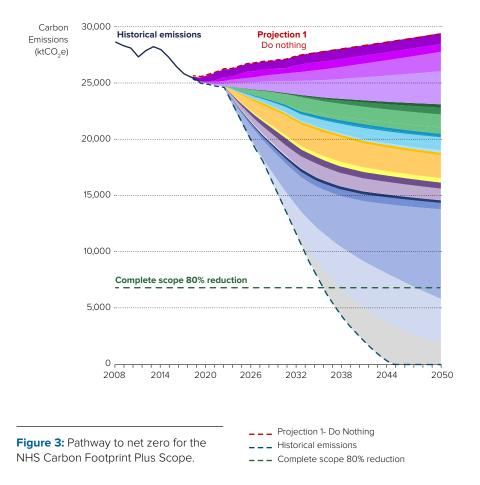


1 National footprint data is based on modelling performed by HCWH and Arup, using the WIOD input-output database and national health expenditure data for 2014. For more information on this study please see the Road Map report, Annexes, and fact sheet guides available online: healthcareclimateaction.org/roadmap

3 Annex 1 highlights in detail the comparison between the categories in this international modelling study for the UK and NHS England modelling.

<sup>2</sup> Includes the results from the work published in the NHS net zero plan. Reference: Delivering a 'Net Zero' National Health Service. (2020). NHS England. https://www.england.nhs.uk/greenernhs/publication/delivering-a-net-zero-national-health-service/





- National electricity decarbonisation
- National supply chain decarbonisation
- National vehicle efficiency
- International carbon reductions affecting Health and Social care supply chain
- Digital care pathway redesign
- Low carbon models of care
- Preventative medicine and reduced health inequalities
- Reduction of anaesthetic gas emissions
- Shift to low carbon inhalers
- Further shift to low carbon inhalers
- Nitrous oxide capture and reuse
- Travel for care and business, air quality and vehicle transition
- Zero emission vehicles visiting NHS sites
- Active travel (staff commuting, patient and visitor travel)
- Existing buildings energy efficiency and on-site renewables
- Buildings energy efficiency, on-site renewables and primary care stretch
- Reduce food waste and plant-based diet
- More efficient use of supplies (e.g. mobility aids, paper)
- Supplier alignment to Net Zero commitments
- Low-carbon substitutions and product innovation
- Research, Innovation and Offsetting

# Driving change: Recommendations for achieving zero emissions health care

The following are a set of overarching, high-level recommendations for Scotland, Wales, and Northern Ireland. Each nation, based on its specific health care climate footprint, as well as its health development priorities, will need to develop a more specific and customized approach like the one outlined for NHS England.

- Include health care decarbonization as part of the Nationally Determined Contribution to the Paris Agreement based on the NHS England net zero plan.
- 2. Commit to and take action for zero emissions health care: Make a public commitment to achieve net zero, climateresilient health care by 2050 or sooner and establish a baseline, national roadmap, and detailed action plan
- **3. Continue to link zero emissions with health equity and climate resilience:** Align achieving Sustainable Development Goals, as well as COVID-19 response and recovery, with cost-effective, climate-smart health care.

- **4. Promote climate and health policy action:** Engage with the health care supply chain to require zero emissions energy, buildings, transport, pharmaceuticals, agriculture, and industry. Incentivize innovation. Support the implementation of climate commitments and policies in the wider economy and society that reduce air pollution, protect public health from climate change, and foster health care decarbonization.
- **5. Communicate and activate:** Lead by example. Chart a course to zero emissions, resilience, and health equity. Train health professionals as climate leaders. Mobilize the sector's ethical, economic, and political clout to influence and accelerate climate action in other sectors of society.
- \* For a full set of recommendations and specific actions see Chapters 6 and 7 of the Road Map as well as Appendix 3.



<sup>4</sup> Delivering a 'Net Zero' National Health Service. (2020). NHS England. https://www.england.nhs.uk/greenernhs/publication/delivering-a-net-zero-national-health-service/